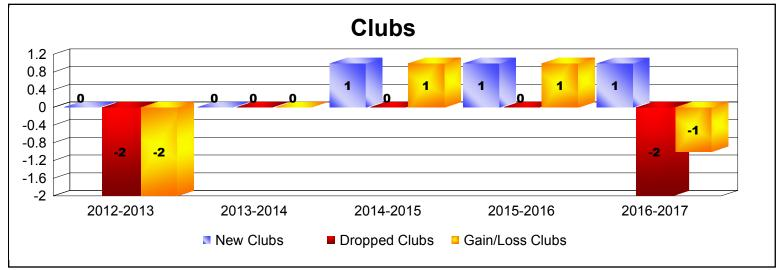
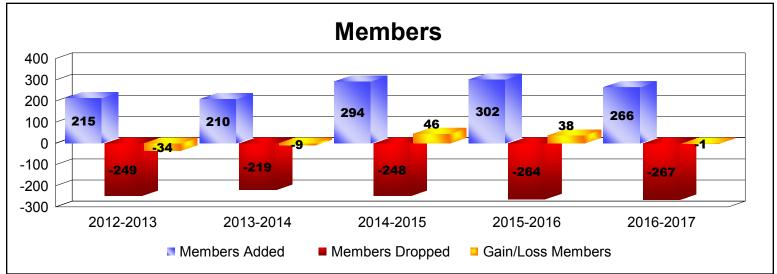
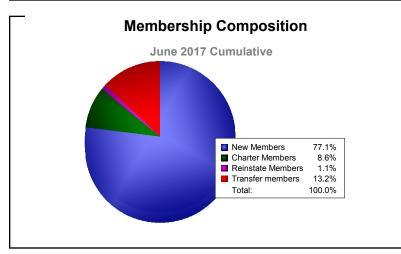
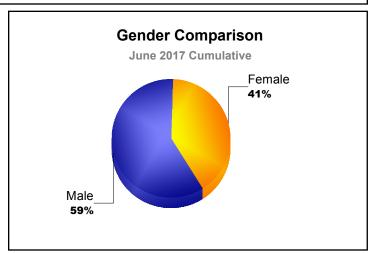
District 201Q3 As of June 2017 Cumulative

Year	New Clubs	Dropped Clubs	Gain/ Loss Clubs	New Members	Charter Members	Reinstate Members	Transfer Members	Total Member Added	Total Members Dropped	Gain/ Loss Members
2012-2013	0	-2	-2	183	1	5	26	215	-249	-34
2013-2014	0	0	0	178	1	8	23	210	-219	-9
2014-2015	1	0	1	229	33	11	21	294	-248	46
2015-2016	1	0	1	237	28	9	28	302	-264	38
2016-2017	1	-2	-1	205	23	3	35	266	-267	-1
Average	1	-1	0	206	17	7	27	257	-249	8









MBR0065 Page 1 of 1 7/21/2017 12:49:56PM